

Patient information

Positional talipes

Positional talipes (equino-varus) is a common foot condition in newborn babies that may affect one or both feet. In positional talipes the foot rests down and inwards (figure 1) but remains flexible. It can therefore be gently moved into a normal position. The condition is thought to be caused by the baby's position while in the mother's uterus.

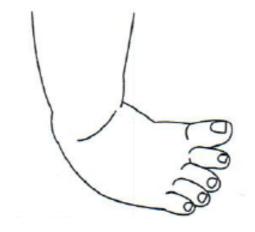


Figure 1: Positional talipes (equino-varus)

Managing the condition requires careful assessment and monitoring by the child's doctor, child health nurse or physiotherapist. A baby with positional talipes should also have a hip examination.

Gentle exercises to the foot may help. These should be performed regularly and will be most effective when your baby is relaxed. Exercises should never be painful.

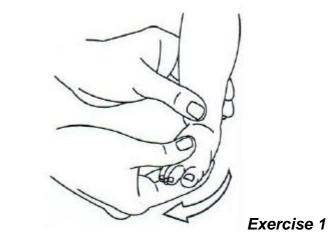
Positional talipes usually resolves itself in the first few months. If you are concerned that the foot is stiff or not improving, consult your child's doctor or physiotherapist.

Source: Orthopaedics Reference No: 6086-1 Issue date: 01/03/2021 Review date: 01/03/2024

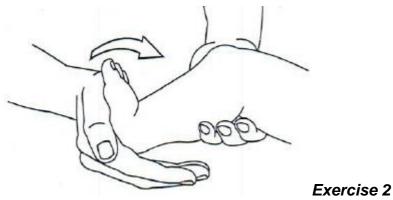
Page 1 of 2

Exercises

 Gently move your baby's foot outwards. This may be held for a few seconds or longer as tolerated.



2. Gently move your baby's foot upwards towards their shin.



3. Gently stroke the outside and front of your baby's foot and lower leg to encourage the foot to move into a normal position.



Exercise 3

If you would like any information regarding access to the West Suffolk Hospital and its facilities please visit the hospital website www.wsh.nhs.uk and click on the link, or visit the disabledgo website:

http://www.disabledgo.com/organisations/west-suffolk-nhs-foundation-trust/main

© West Suffolk NHS Foundation Trust